Interfacing BiPOM MINI-MAX Microcontroller Boards with phidgets.

Date: October 9, 2011

Document Revision: 1.02



16301 Blue Ridge Road, Missouri City, Texas 77489 Telephone: (713) 283-9970 Fax: (281) 416-2806

E-mail: <u>info@bipom.com</u>
Web: <u>www.bipom.com</u>



© 2011 by BiPOM Electronics, Inc. All rights reserved.

No part of this work may be reproduced in any manner without written permission of BiPOM Electronics.

All trademarked names and logos in this manual are the property of respective owners.



Overview

BiPOM's microcontroller boards are a set of small size, low-cost, low-power, yet powerful single board computers (SBC's) with applications ranging from industrial, medical, home automation to automotive. MINI-MAX series boards host the most popular microcontrollers today in AVR, PIC, MSP430, 8051, 68XX, ARM7, ARM9 and STAMP series.

Sensors from Phidgets are low-cost yet highly useful peripherals for interfacing microcontrollers to the real world.

Combination of Phidgets and MINI-MAX Microcontroller boards opens up many possibilities for embedded data acquisition, monitoring and control.



Setup

BiPOM has developed a small analog interface board that allows Phidgets sensors and 4-20mA transducers to be connected to MINI-MAX series boards. The parts numbers for the analog interface board is as follows:

ATB-5CL: For connecting up to 5 channels of 0-20mA or 4-20mA transducers

ATB-5PHI: For connecting up to 5 channels of Phidgets sensors

Since Phidgets require 5 Volt operation, the following BiPOM boards that have 5 Volt supply on the analog terminal block are supported:

MINI-MAX/AVR-C MINI-MAX/AVR-BU

MINI-MAX/51-C2 (Reverse pinout, use part numbers ATB-5CL-51C2 and ATB-5PHI-51C2)

Figures 1 and 2 show the connections of a typical setup. In this case, the following Phidgets (all at the same time) have been connected to the MINI-MAX/AVR-C board:

1104 - Vibration Sensor

1106 - Force Sensor

1108 - Magnetic Sensor

1110 - Touch Sensor

1121 - Voltage Divider

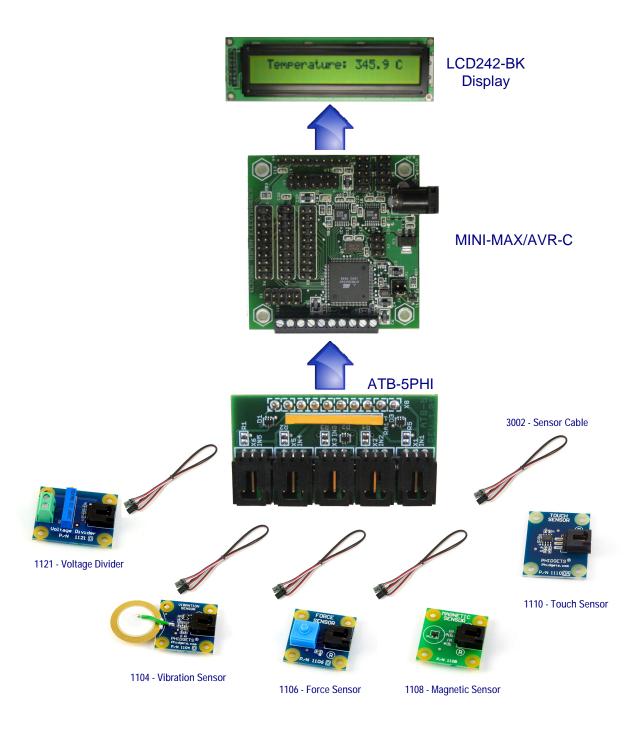


Figure 1




Figure 2

3.3V Operation

Some Phidgets can operate with 3.3 Volts and can be connected to the following BiPOM boards that have 3.3 Volt supply on the analog terminal block:

MINI-MAX/ARM-C MINI-MAX/ARM-E MINI-MAX/ARM-S MINI-MAX/MSP-C WebCatPlus Web Server

Figure 3 shows the connections of a typical setup with 3.3V Phidgets. In this case, the following Phidgets (all at the same time) have been connected to the MINI-MAX/ARM-E board:

1110 - Touch Sensor

1112 - Slider 60

1116 - Multi-turn Rotation Sensor

1121 - Voltage Divider

1127 - Precision Light Sensor

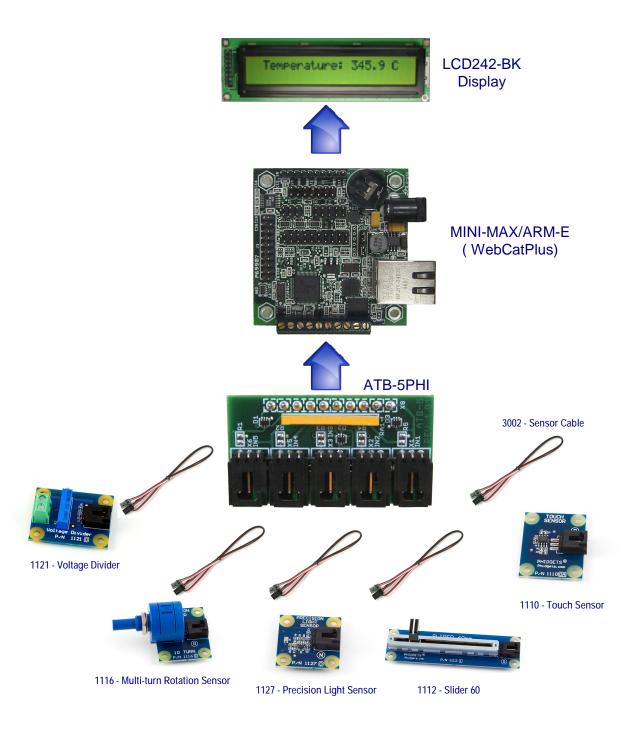


Figure 3